

## **Crime in Numbers**

What's the point in having security? We all want to protect ourselves and our valuables, but is it worth the investment? Below is a collection of statistics, primarily from the recently released 2014 Crime Survey for England & Wales and Police Recorded Crime, as well as Eurostats from 2012. If you need to persuade your boss/partner/accountant that you need to install security on your premises, let the figures do the talking.

2%

ENGLAND & WALES
INCREASE IN
POLICE-RECORDED
CDIME

ENGLAND & WALES
DECREASE IN
CRIME RATE
BY SURVEY

7%

1 OUT OF 3
YOUNG OFFENDERS
RETURN TO CRIME
WITHIN ONE YEAR



OVER
1460
BICYCLES



STOLEN IN HAMPSHIRE IN ONE YEAR


**515** 

HOMICIDES
IN 2014
IN ENGLAND &
WALES

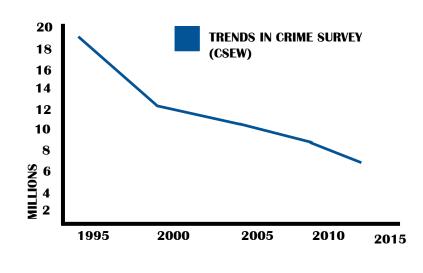


THE COST OF RETAIL CRIME
IN THE UK IN 2014 WAS £3.4 billion

2 HIGHEST POLICE-RECORDED CRIME RATE OUT OF ALL EU COUNTRIES



MORE THAN
1 in 2
PEOPLE IN THE UK
do not believe
CRIME RATES
ARE FALLING




ENGLAND & WALES
INCREASE IN
PUBLIC ORDER
OFFENCES

14%



6.9
MILLION INCIDENTS
IN ENGLAND & WALES

The good news is that this is a 7% reduction on last year's statistics. But that is still 6.9 million individuals or households that have been victims of crime. And while insurance companies help us limit our damage in financial terms, the time it takes to put things right is irretrievable.



## DON'T LEAVE SECURITY TO CHANCE

Whether the crime rate is increasing (by 2% according to police reported crime) or decreasing (by 7% according to the England and Wales Crime Survey), or even if you are one of the 58% who don't believe in the reported statistics, it's still a fact that many thousands of people and businesses are adversely affected by crime every month.

